

VALVES IN PHASE OUT Valves replaced by new VEI-16 (RE18323-25)

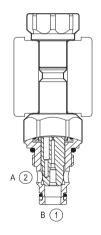
Solenoid operated valves pilot operated poppet type 2-way normally closed Common cavity, Size 08

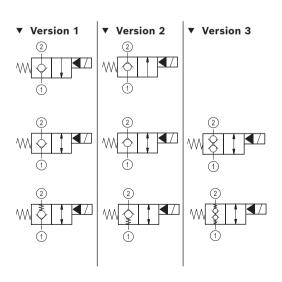
VEI-8A-06-NC

OD.15 - X - Y - Z - S

RE 18323-02Edition: 06.2019
Replaces: 03.2016





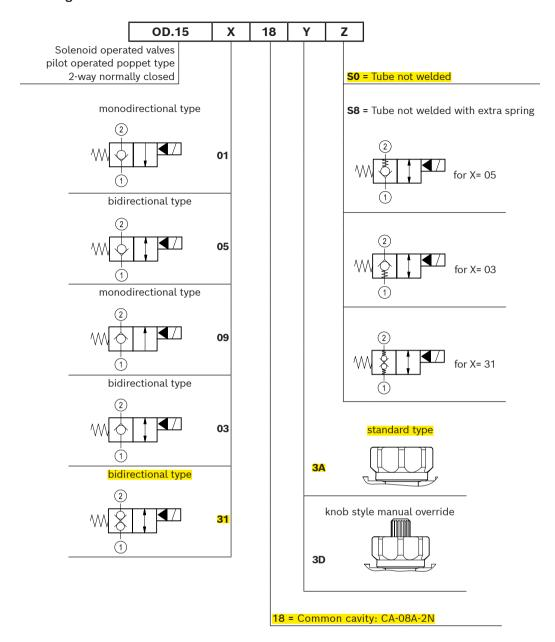


Technical data

General				
Weight		0.16 kg (0.35 lbs)		
Installation orientation		Optional		
Storage ambient temperature range		-40 to 100 °C (-40 to 212 °F)		
Operating ambient temperature range		-30 to 90 °C (-22 to 194 °F)		
Hydraulic				
Max. operating pressure		350 bar (5000 psi)		
Max. proof pressure		420 bar (6000 psi)		
Flow range		0.5 - 40 l/min (0.1 - 11 gpm)		
Fatigue cycle life		1 million cycles at 350 bar		
Max. internal leakage		20 drops/min.		
Fluid temperature range		-20 to 80 °C (-4 to 176 °F)		
Fluids: Mineral-based or synthetics with lubricating properties at viscosities of 20 to 380 mm ² /s (cSt)				
Installation torque		39 - 51 Nm (29 - 38 ft-lbs)		
Recommended degree of fluid contamination		Nominal value max. 10 μm (NAS 8) ISO 4406 19/17/14		
MTTFd		150 years see RE 18350-51		
Cavity		CA-08A-2N see 18325-70		
Lines bodies and standard assemblies		Please refer to section "Hydaulic integrated circuit" or consult factory		
Seal kit – version 1	code material no.	RG08A2010520100 R901101437		
Seal kit – version 2-3	code material no.	RG08A2010530100 R901101544		
Seal kit coil	code material no.	RG12A1PNBR7010 R934003958		
Other technical data		See data sheet 18350-50		
Electrical				
Type of voltage		DC voltage		
Coil type		S8-356 see 18325-90		
Supply voltage		See data sheet 18325-90		
Nominal voltage		± 10%		
Power consumption		20 W		
Duty cycle coil		See characteristic curves %		
Type of protection		See data sheet 18325-90		
Note: Coils must be ordered separately				

2

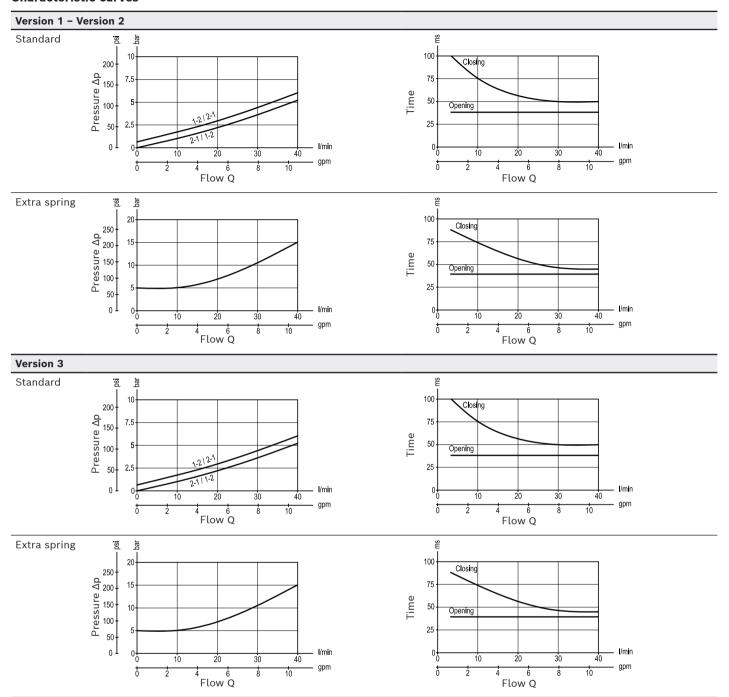
Ordering code



Туре	Material number	
OD1501183AS000	R901091096	
OD1501183DS000	R901091101	
OD1503183AS000	R934000779	
OD1503183AS800	R934003063	
OD1503183DS000	R901091112	
OD1503183DS800	R934003064	
OD1505183AS000	R901083058	
OD1505183AS800	R934003080	

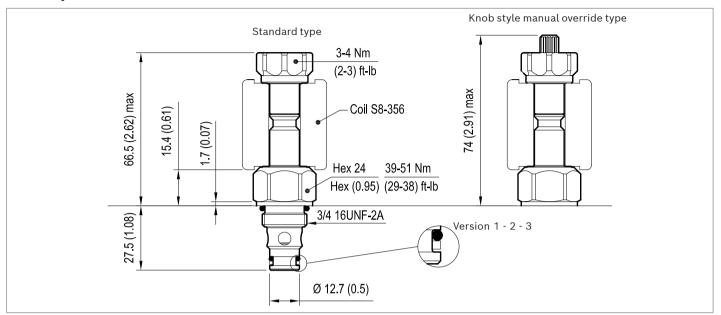
Туре	Material number
OD1505183DS000	R901087979
OD1509183AS000	R901091150
OD1509183DS000	R901091151
OD1531183AS000	R901082015
OD1531183AS800	R934000104
OD1531183DS000	R901091164

Characteristic curves

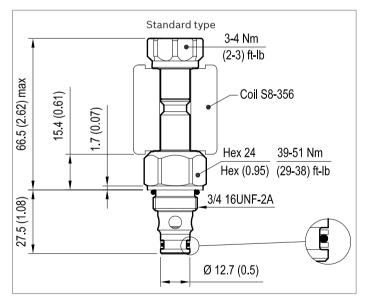


Dimensions

▼ Version 1: Solenoid operated valve, poppet 2-way normally closed



- ▼ Version 2: Solenoid operated valve, poppet 2-way normally closed
- ▼ Version 3: Solenoid operated valve, poppet 2-way double lock normally closed



Bosch Rexroth Oil Control S.p.A.

Via Leonardo da Vinci 5 P.O. Box no. 5 41015 Nonantola – Modena, Italy Tel. +39 059 887 611 Fax +39 059 547 848 compact-hydraulics-cv@boschrexroth.com www.boschrexroth.com/compacthydraulics © This document, as well as the data, specifications and other information set forth in it, are the exclusive property of Bosch Rexroth Oil Control S.p.a.. It may not be reproduced or given to third parties without its consent. The data specified above only serve to describe the product. No statements concerning a certain condition or suitability for a certain application can be derived from our information. The information given does not release the user from the obligation of own judgment and verification. It must be remembered that our products are subject to a natural process of wear and aging. Subject to change.